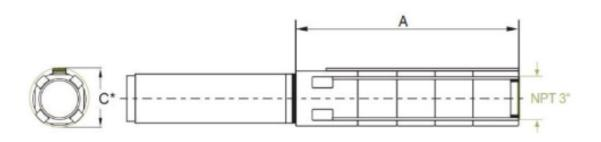




Brand: Gol Pumps Model: SP 9022



## **Dimensions:**

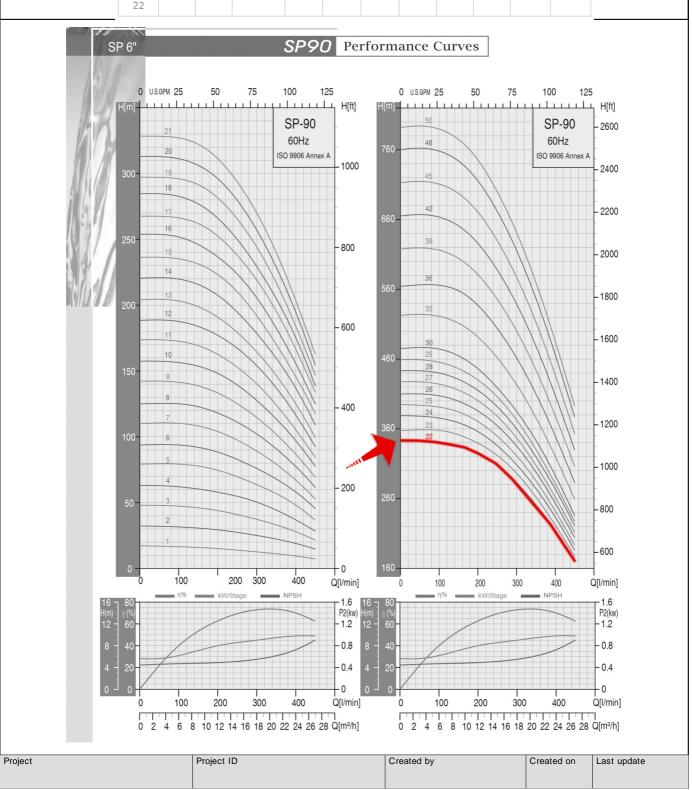


Pump Type	Motor Dia.		Dime	Net Weight (lb)		
	MOLOI DIG.	Α	C*	Pump Discharge	Pump	
SP 90-22	6"	63	5.6	3" NPT	78	

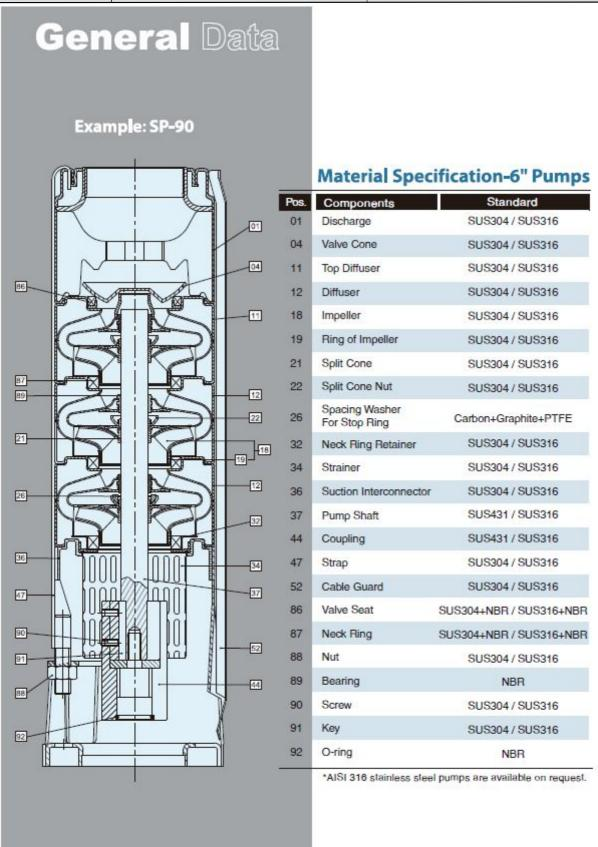
Project	Project ID	Created by	Created on	Last update	

GPT	Performance Curves Submersible Well Pump - SP 9022		Revision no.	Page: 2
	Receiver	From		
Company name				
Respons. Department				
Person in charge				
Phone number				
ax no				
-mail address				

	Motor		Q capacity 3450 rpm								
Pump Type	Р	22	m³/h	6	9	12	15	18	21	24	27
2100	KW	HP	G/min	26.4	39.6	52.8	66	79.2	92.4	105.6	118.8
SP 90- 22	18	25	Head(ft)	1118	1102	1066	1010	925	823	702	558



GPT	Parts and Materials Submersible Well Pump - SPS	Revision no.	Page: 3	
	Receiver	From		
Company name				
Respons. Department				
Person in charge				
Phone number				
Fax no				
E-mail address				



Created by

Created on

Last update

Project ID

Project