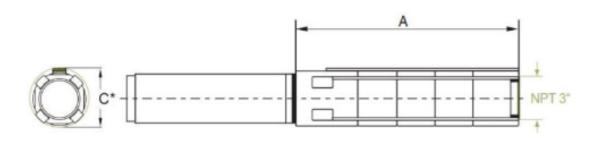




Brand: Gol Pumps Model: SP 15010



Dimensions:

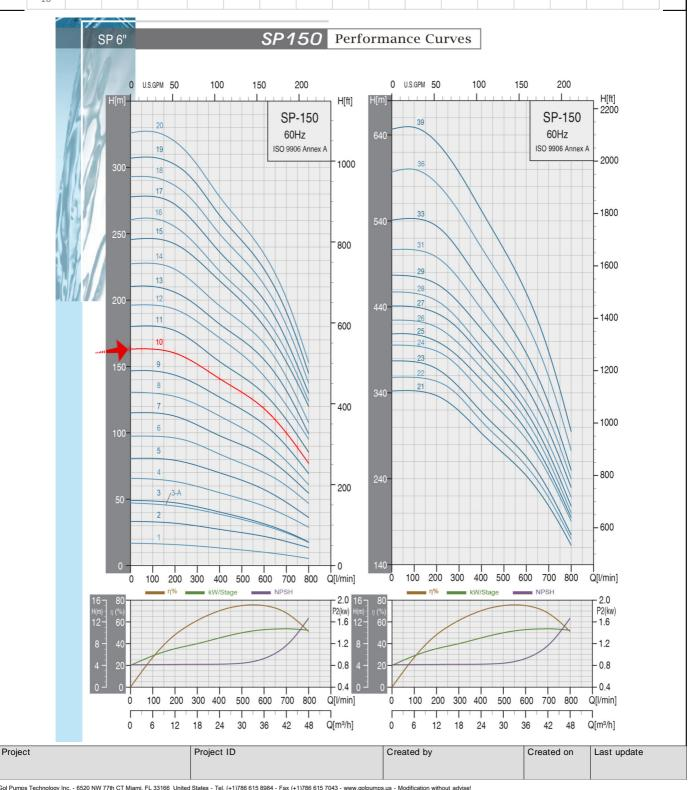


Dump Type	Motor Din		Dimer	Net Weight (lb)		
Pump Type	Motor Dia.	Α	C*	Pump Discharge	Pump	
SP 150-10	6"	48	5.6	3" NPT	48	

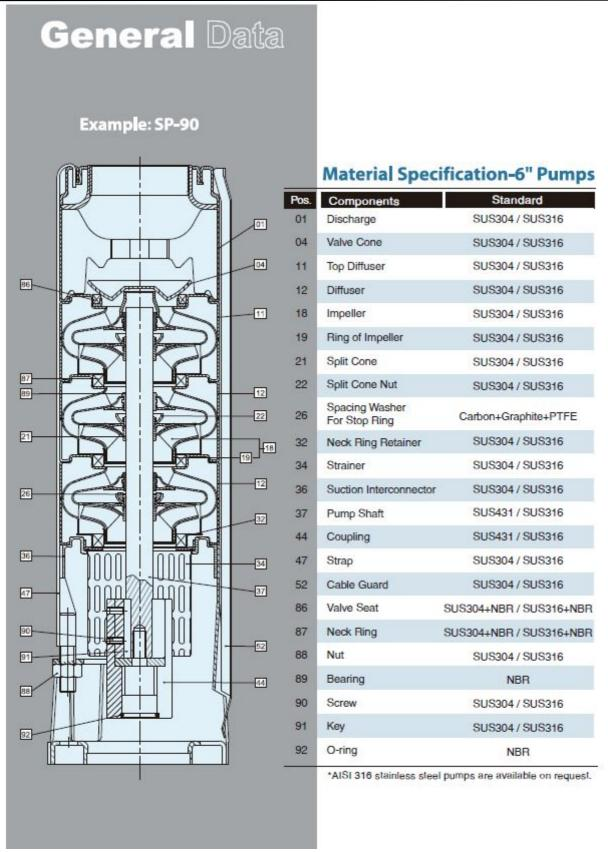
Project	Project ID	Created by	Created on	Last update	

GPT	Performance Curves Submersible Well Pump - SP 1501		Revision no.	Page: 2
	Receiver	From		
Company name				
Respons. Department				
Person in charge				
Phone number				
Fax no				
E-mail address				

	Motor		Q capacity 3450 rpm													
Pump Type	Р	2	m³/h	12	15	18	21	24	27	30	33	36	39	42	45	48
1,750	KW	HP	G/min	53	66	79	92	106	119	132	145	158	172	185	198	211
SP 150- 10	15	20	Head(ft)	525	512	499	479	462	446	426	410	387	361	328	289	253



GPT	Parts and Materials Submersible Well Pump - SP 15	Revision no.	Page: 3		
	Receiver	From			
Company name					
Respons. Department					
Person in charge					
Phone number					
Fax no					
E-mail address					



Created by

Created on

Last update

Project ID

Project