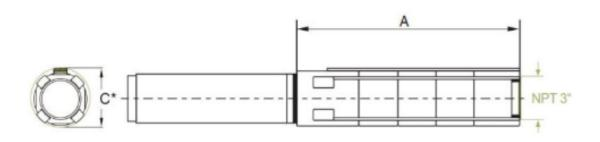




Brand: Gol Pumps Model: SP 15008



Dimensions:

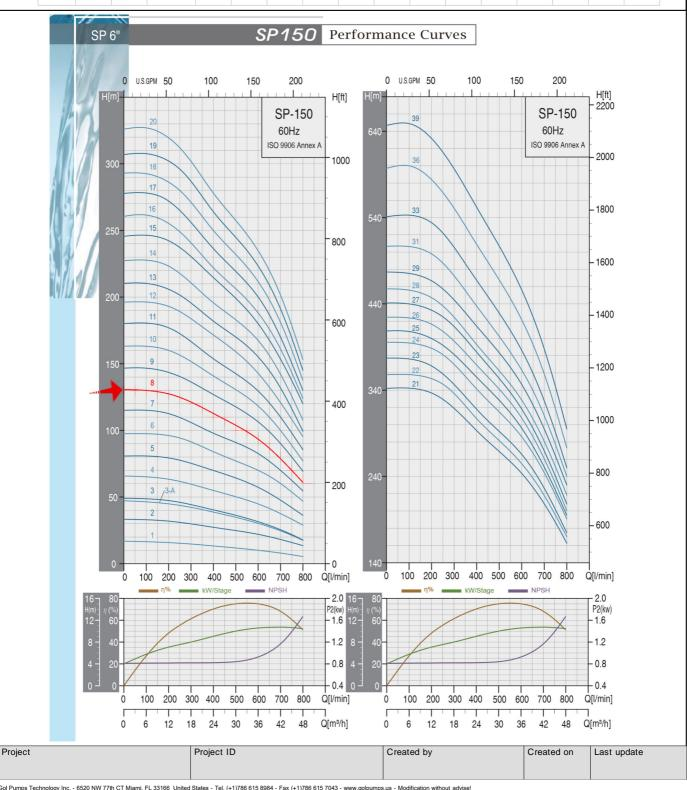


Dump Type	Motor Dia		Dimer	Net Weight (lb)		
Pump Type	Motor Dia.	Α	C*	Pump Discharge	Pump	
SP 150-8	6″	41	5.6	3" NPT	41	

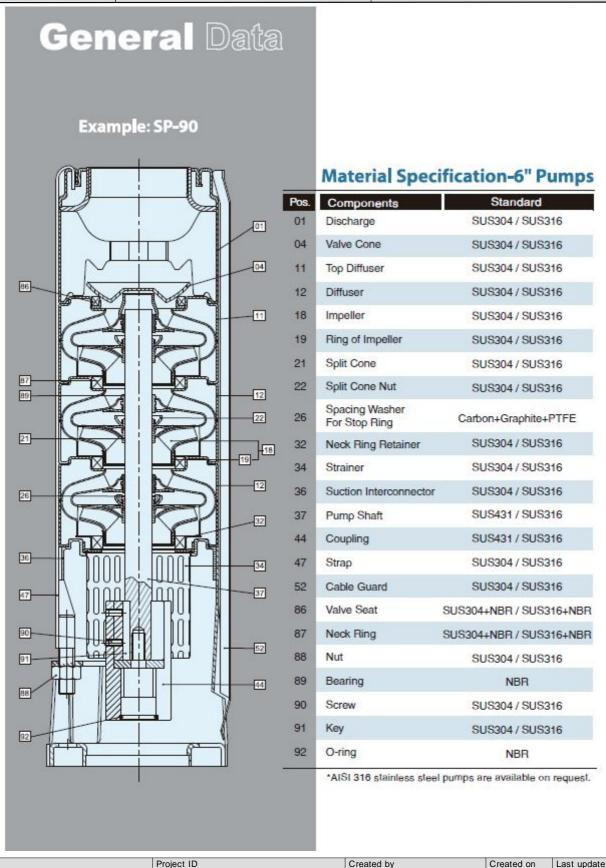
Project	Project ID	Created by	Created on	Last update

GPT	Performance Curves Submersible Well Pump - SP 1500		Revision no.	Page: 2
	Receiver	From		
Company name				
Respons. Department				
Person in charge				
Phone number				
Fax no				
E-mail address				

	Motor		Q capacity 3450 rpm													
Pump Type	Р	2	m³/h	12	15	18	21	24	27	30	33	36	39	42	45	48
,,,,,	KW	HP	G/min	53	66	79	92	106	119	132	145	158	172	185	198	211
SP 150- 8	11	15	Head(ft)	420	410	397	384	371	354	341	325	305	285	256	230	200



GPT	Parts and Materials Submersible Well Pump - SP 15	Revision no.	Page: 3		
	Receiver	From			
Company name					
Respons. Department					
Person in charge					
Phone number					
Fax no					
E-mail address					



Created by

Last update

Project ID

Project